


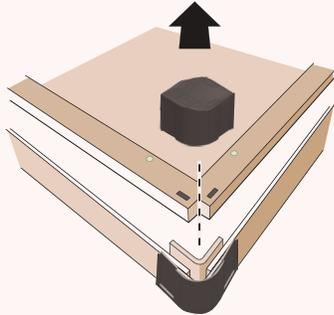
INSTRUCTIONS D'ASSEMBLAGE

S'assemble

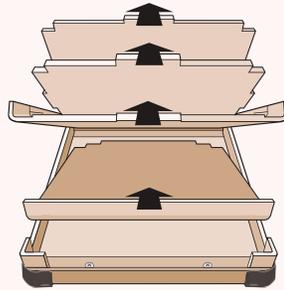


--- EN SEPT ÉTAPES! ---

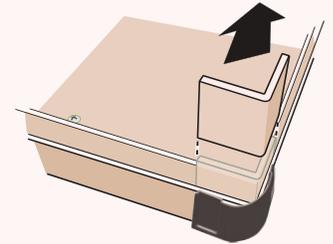
1. Enlevez les renforcements de chaque coin



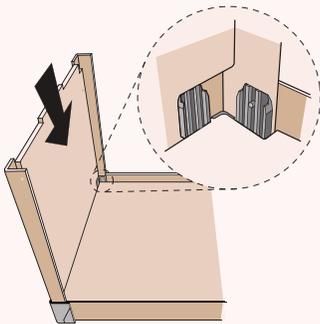
2. Enlevez les panneaux de côté de la kübox



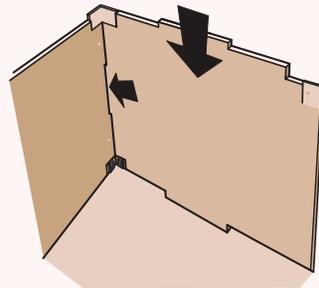
3. Enlevez les cales de chaque coin



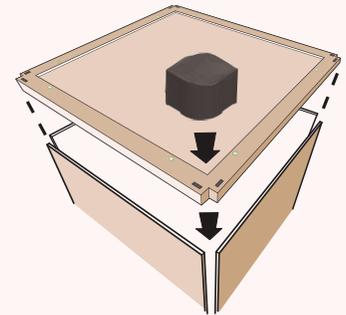
4. Insérez les panneaux des bouts dans la base



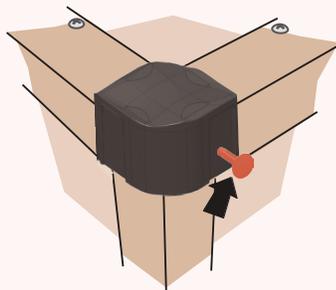
5. Installez les panneaux de côté



6. Remettez les renforcements sur les coins



7. Insérez l'attache dans les renforcements



kübox™